

## A7 CARD 4 PAGE HALF FOLD 7" x 10" fold to 7" x 5"

DETAILS - 4 page half fold	
Flat Size	7" x 10"
Final Size	7" x 5"
Pages	4
Panels	2

#### THIS PANEL SHOULD BE ORIENTED UPSIDE DOWN RELATIVE TO THE OUTSIDE FRONT PANEL



### **OUTSIDE BACK PANEL**

**SAFETY ZONE:** Place all copy within the safety zone. Tip: Keep copy .25" away from all trims and folds for a balanced appearance.

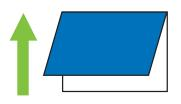
**TRIM LINE:** The final trim of the document.

т

Т

т

**BLEED:** If your document has content (graphics, pictures, etc) that reaches the trim line the content must extend all the way to the outer edge of the Grey Bleed Box.



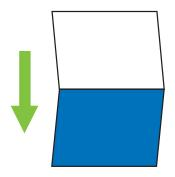
**OUTSIDE FRONT PANEL** 

# **PPC**<sub>0</sub>

888 414 1777

PPCIS.COM

### THIS SIDE SHOULD BE ORIENTED UPSIDE DOWN RELATIVE TO THE OUTSIDE FRONT PANEL



## **INSIDE BOTTOM PANEL**

**SAFETY ZONE:** Place all copy within the safety zone. Tip: Keep copy .25" away from all trims and folds for a balanced appearance.

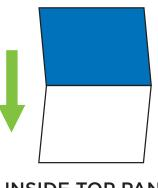
**TRIM LINE:** The final trim of the document.

1

т

Т

**BLEED:** If your document has content (graphics, pictures, etc) that reaches the trim line the content must extend all the way to the outer edge of the Grey Bleed Box.



**INSIDE TOP PANEL**